

# MAAS

Match, Attach and Sustain:

New methods for Europe's Job Brokers

supporting Tourism businesses, Ukrainian refugees and job seekers



Funded by the European Union. Views and opinions expressed are however those of the author(s) only and do not necessarily reflect those of the European Union or the European Education and Culture Executive Agency (EACEA). Neither the European Union nor EACEA can be held responsible for them. 2023-1-SE01-KA220-VET-000159421





### **¬**sextaplanta



# Tourism in Poland why, where and who



### MAAS CoP online session 8th

September 17th, 2024

Funded by the European Union. Views and opinions expressed are however those of the author(s) only and do not necessarily reflect those of the European Union or the European Education and Culture Executive Agency (EACEA). Neither the European Union nor EACEA can be held responsible for them. 2023-1 SE01-KA220-VET-000159421

### Piotr Gabryjończyk

# Agenda

- 1) Why tourism attractiveness:
  - ✓ attractions
  - ✓ infrastructure
  - ✓ transport
- Where destinations and stats
  Who employment





TOURISM JOB BROKER






Source: https://cdn.pixabay.com/; https://www.worldisbeautiful.eu/; https://tutay.pl/; https://magazynswiat.pl/



MAAS TOURISM JOB BROKER

# Why...



Source: https://www.worldisbeautiful.eu/

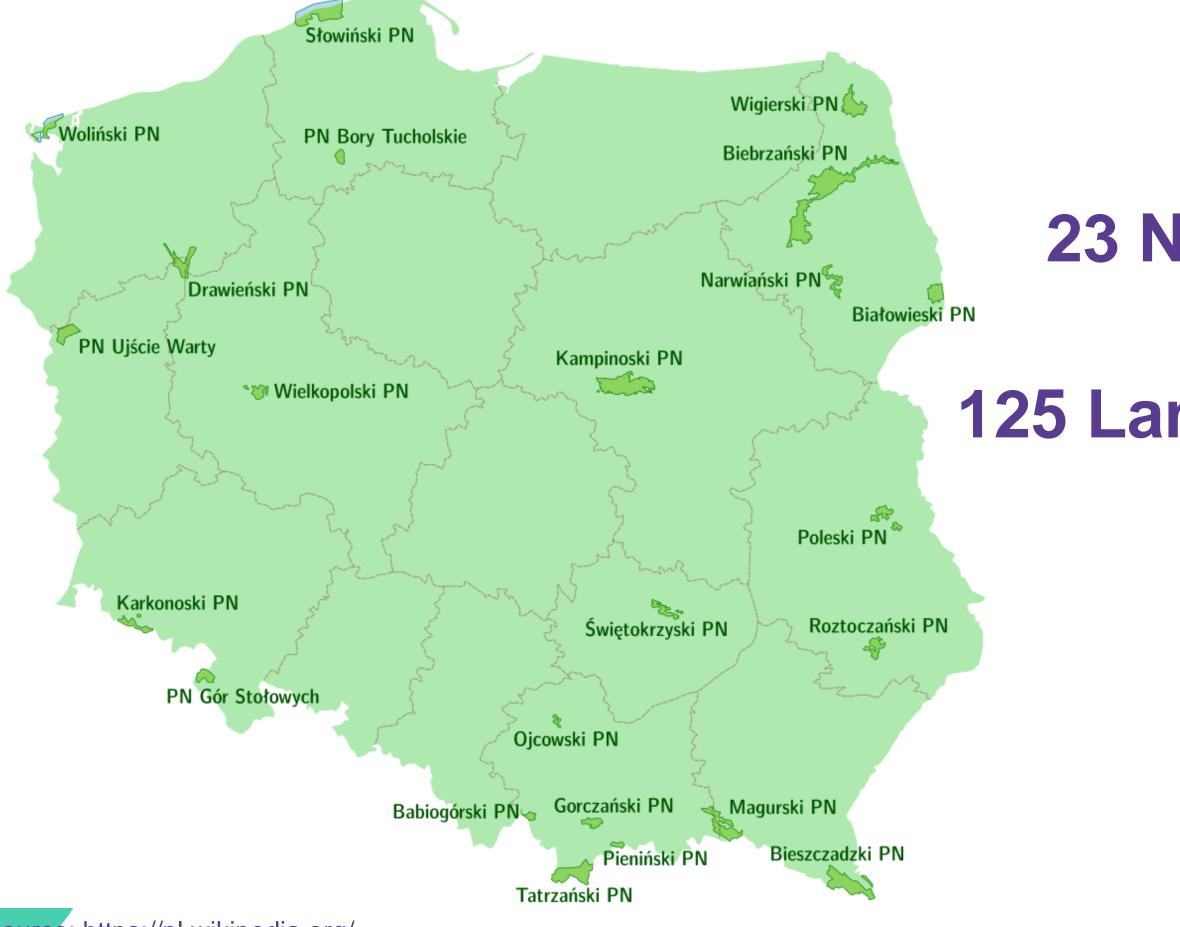




### Forest cover: 30%



### National Parks in Poland Parcs nationaux de Pologne Nationalparks in Polen



Source: https://pl.wikipedia.org/

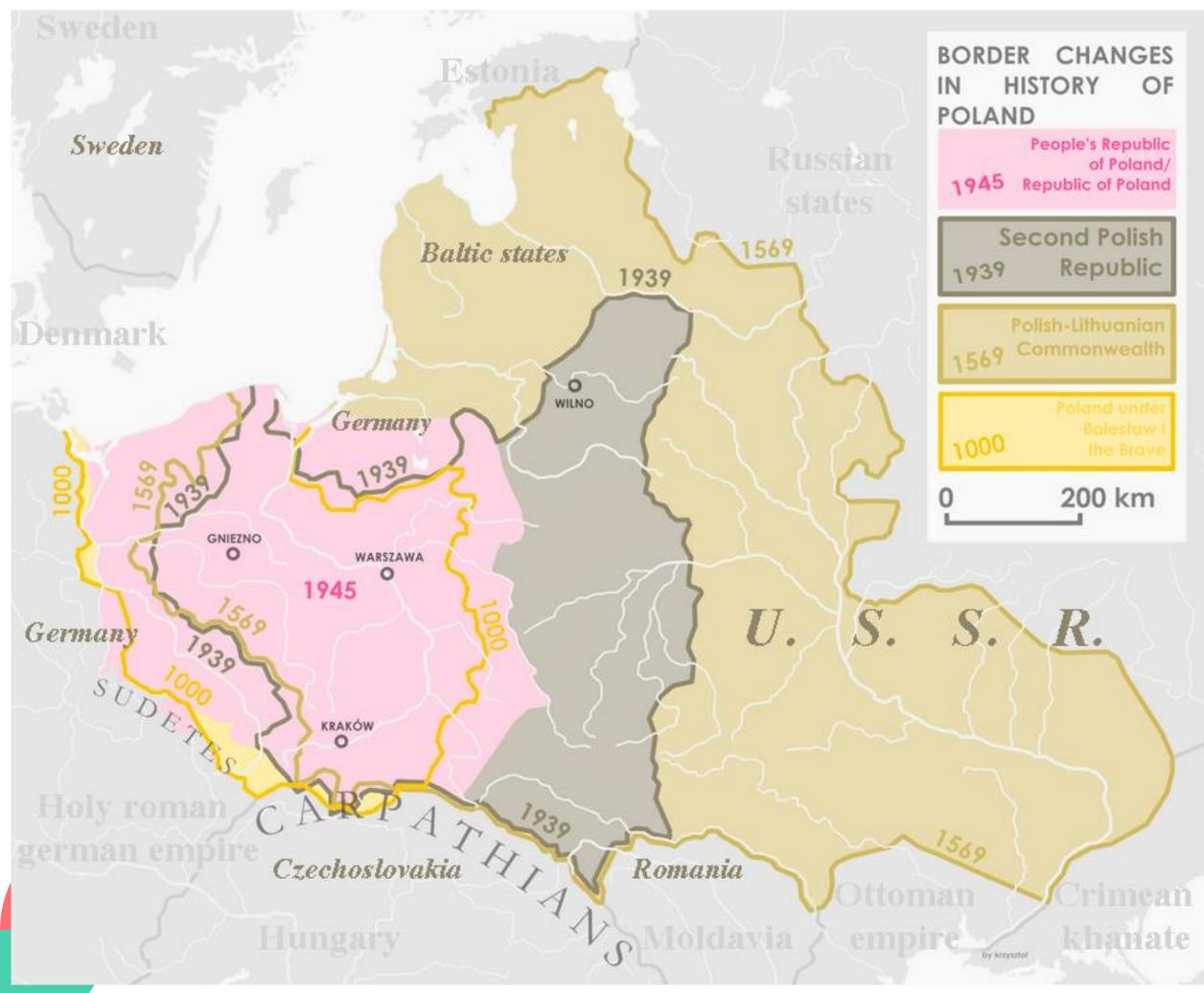




## 23 National Parks (1%)

## 125 Landscape Parks (8.5%)





Source: https://geografia24.pl/





### Cultural heritage...



17 properties inscribed on the UNESCO World Heritage List (15 cultural and 2 natural)














Source: https://www.worldisbeautiful.eu/





### Malbork Castle









### Toruń






Source: https://zabytek.pl/





## Wieliczka salt mine




Source: https://zabytek.pl/





## Świdnica church



Source: https://whc.unesco.org/





## Wrocław Centennial Hall

17 properties inscribed on the UNESCO World Heritage List (15 cultural and 2 natural)



### **129 Historic Monuments**



Source: https://whc.unesco.org/; https://nid.pl/










Source: https://zabytek.pl/





# Gliwice radio station





Source: https://zabytek.pl/





### Elbląg Canal





Source: https://bunkry.pl/





## Festungsfront Oder-Warthe-Bogen





Source: https://wyborcza.pl/





## Licheń sanctuary

# Accommodation (2023):

9,800 facilities (7,000 open all year) with 790K bed places (580K), incl. 2,600 hotels (26%) with 315K bed places

+ approx. 100K bed places (objects with less than 10 beds)



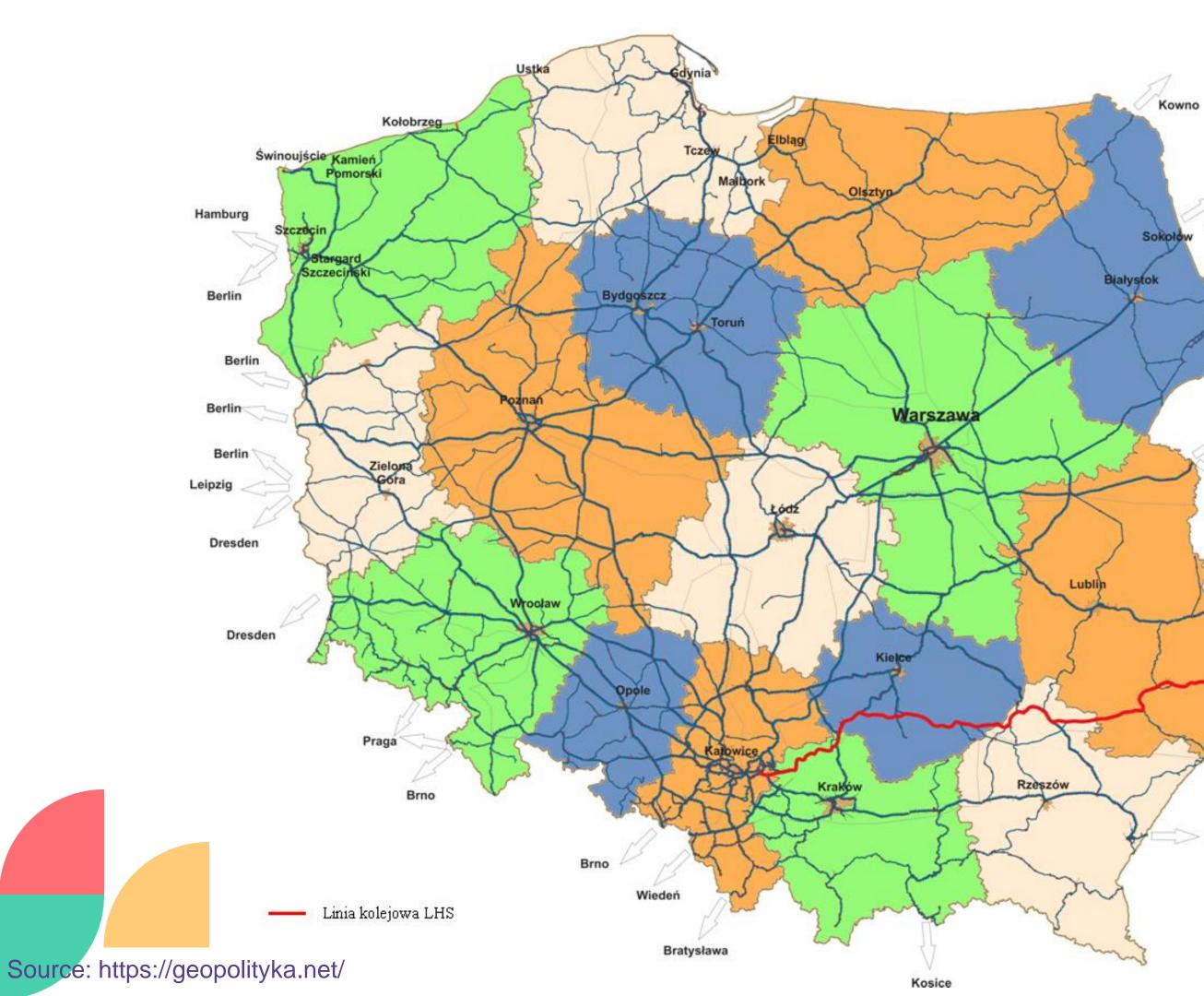
















### Railroads



Wilno

Kijów

Kijów





In 2023 there were 36.2M of tourists, incl. 7.1M foreigners (19.5%), from which 85% were Europeans

**Occupancy rate of bed places was 40.5%** 



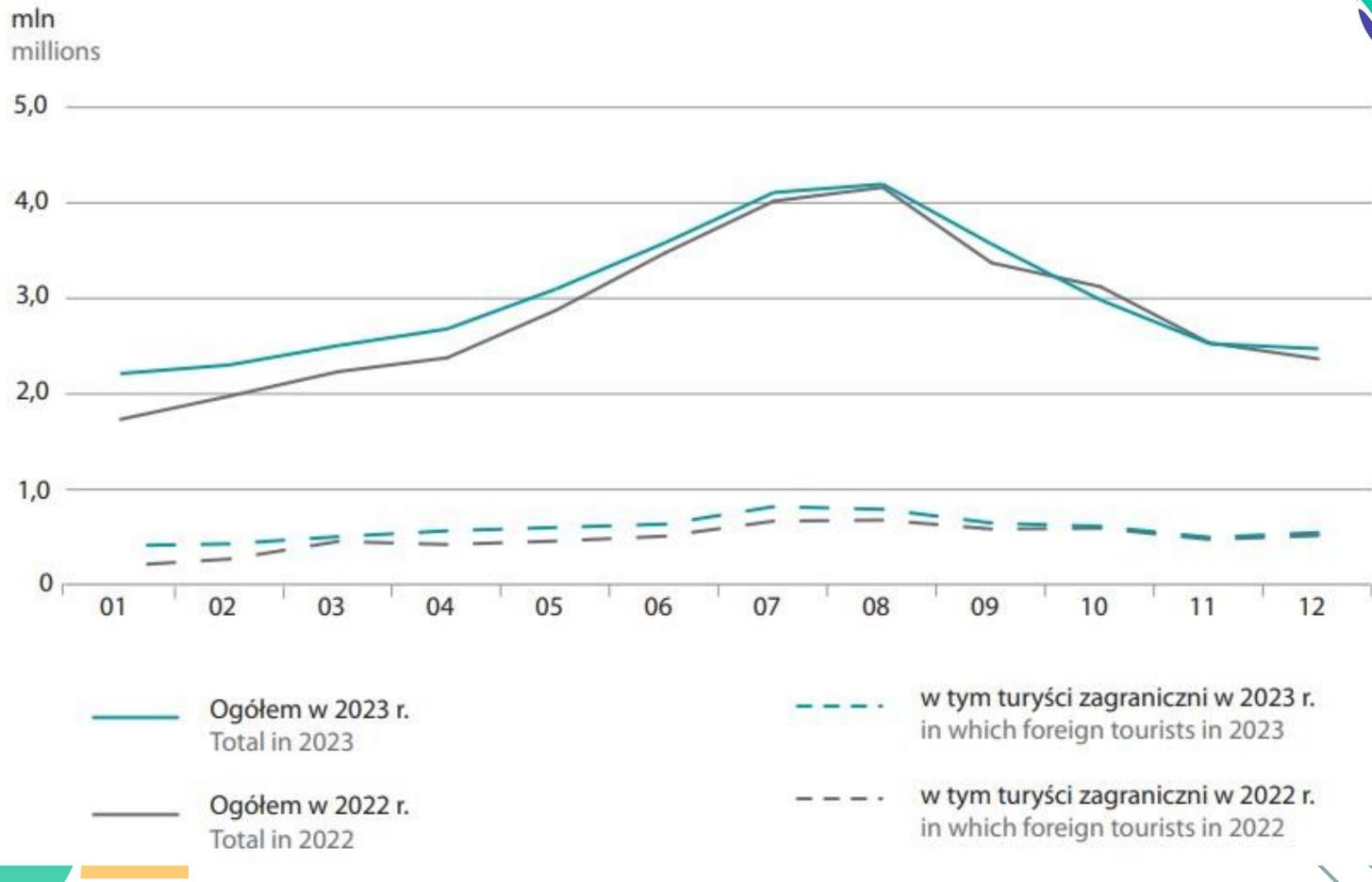


# Where...





### Tourists in tourist accommodation establishments by month

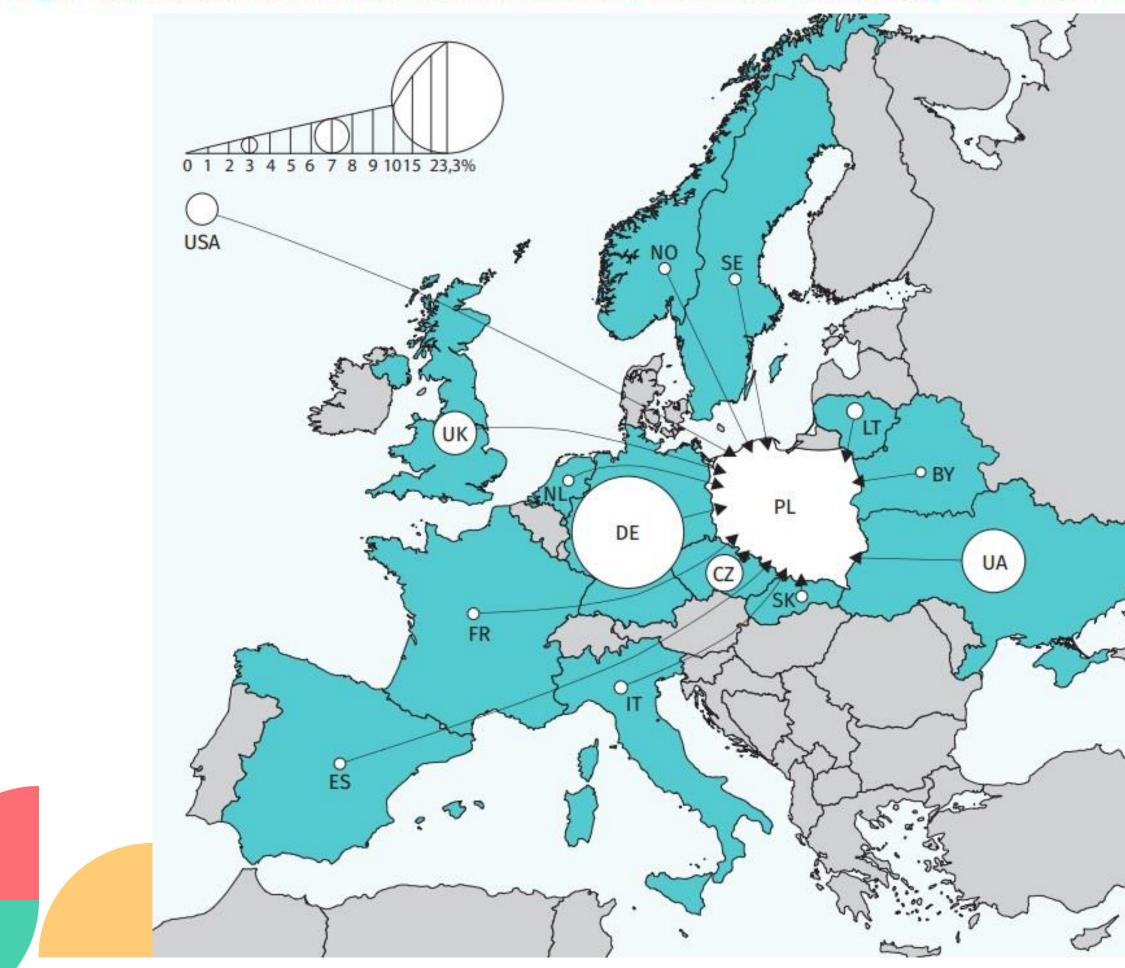


Source: Cierpiał-Wolana M. (ed.). 2024. Tourism in 2023. Statistics Poland. Rzeszów, p. 31.





### Foreign tourists in tourist accommodation establishments by selected countries in 2023



Source: Cierpiał-Wolana M. (ed.). 2024. *Tourism in 2023*. Statistics Poland. Rzeszów, p. 32.









### Tourist accommodation establishments in 2023

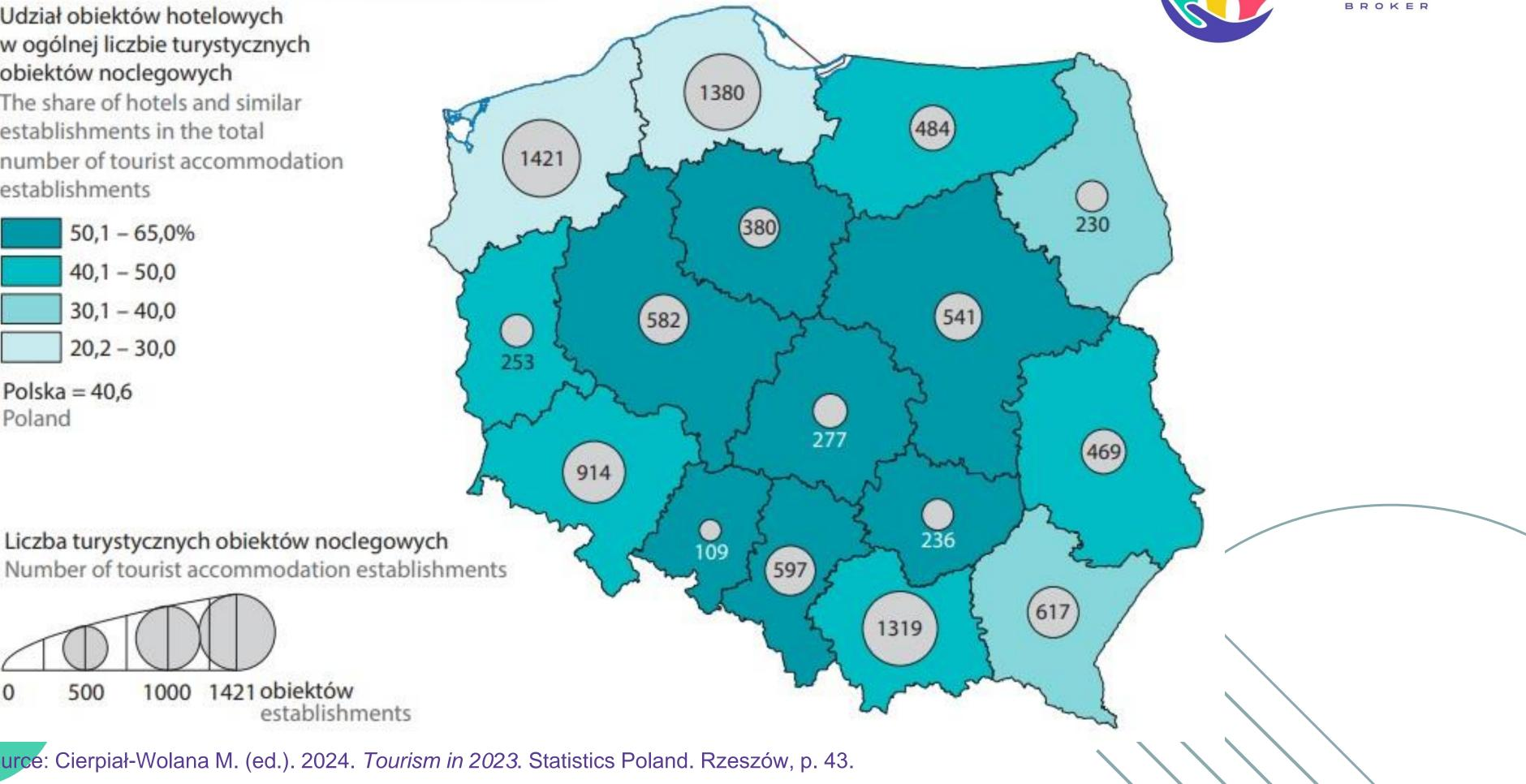
Udział obiektów hotelowych w ogólnej liczbie turystycznych obiektów noclegowych The share of hotels and similar establishments in the total number of tourist accommodation establishments

[	50,1 - 65,0%
	40,1 - 50,0
	30,1 - 40,0
	20,2 - 30,0

Polska = 40,6Poland

500

0



Source: Cierpiał-Wolana M. (ed.). 2024. *Tourism in 2023*. Statistics Poland. Rzeszów, p. 43.





### Tourists accommodated in tourist accommodation establishments in 2023

Udział turystów zagranicznych w ogólnej liczbie turystów korzystających z bazy noclegowej The share of foreign tourists in the total number of tourists accommodated in accommodation establishments

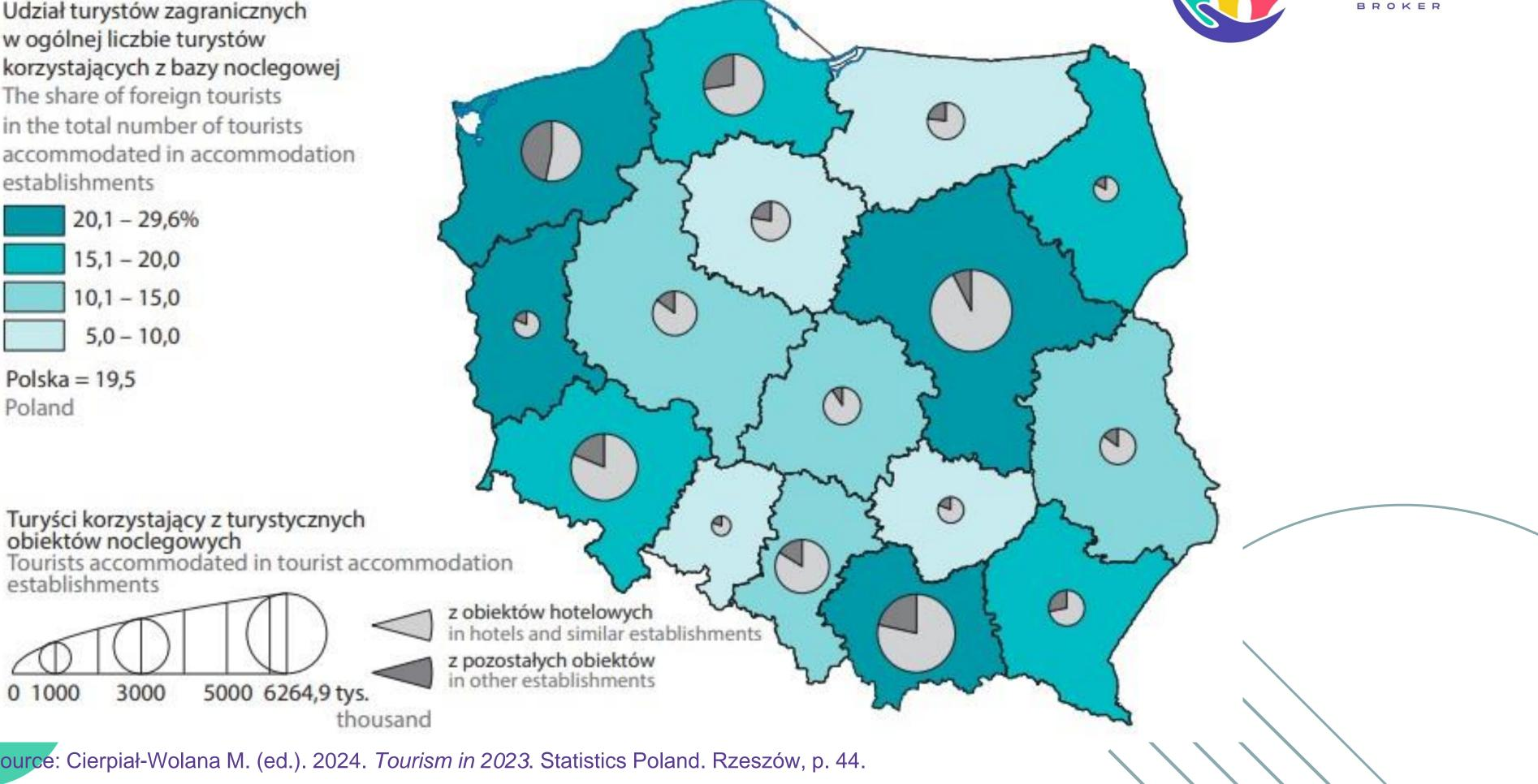
	20,1 - 29,6%
	15,1 – 20,0
1	10,1 - 15,0
	5,0 - 10,0
See that	

Polska = 19,5 Poland

establishments

3000

0 1000



Source: Cierpial-Wolana M. (ed.). 2024. Tourism in 2023. Statistics Poland. Rzeszów, p. 44.







### Overnight stays in tourist accommodation establishments in 2023

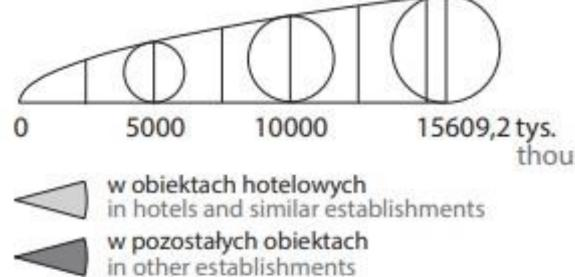
Udzielone noclegi w lipcu i sierpniu w ogólnej liczbie noclegów Overnight stays in July and August

in the total number of overnight stays

 35,1 - 40,3%
30,1 - 35,0
25,1 - 30,0
19,3 – 25,0

Polska = 27,1Poland

Udzielone noclegi w turystycznych obiektach noclegowych Overnight stays in tourist accommodation establishments

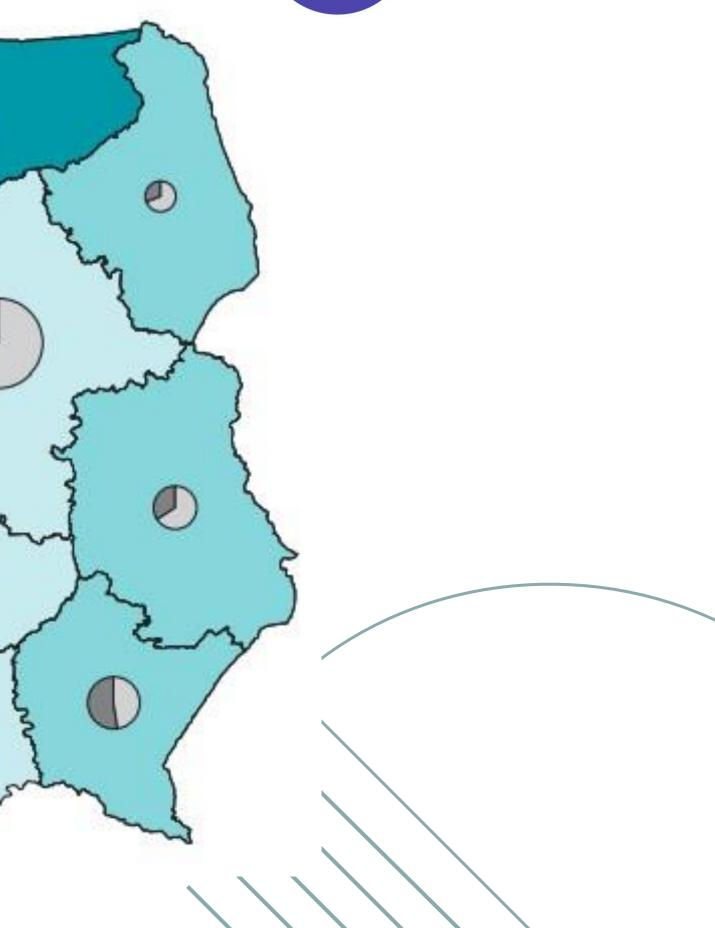


0 0 thousand

Source: Cierpial-Wolana M. (ed.). 2024. *Tourism in 2023*. Statistics Poland. Rzeszów, p. 45.







In Poland in 2021 approx. 420K people worked in tourism sector (4.1% of all employed)

In the 2020 the employer cost in the tourism sector in Poland was 8.4 € per hour (10.9 € in the entire economy)

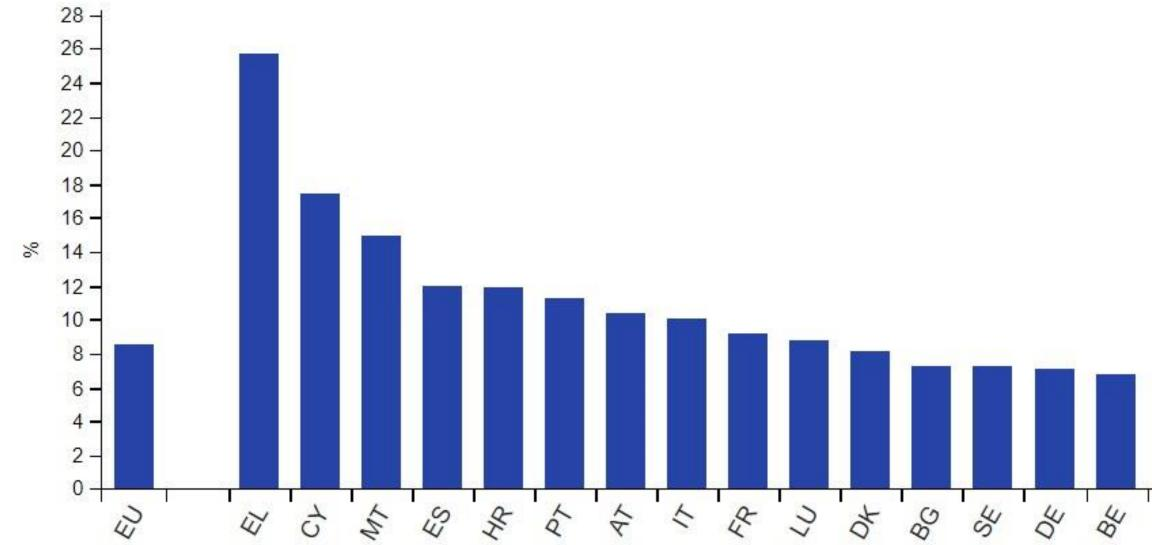
**Tourism employees were paid less only** in Bulgaria (4.5  $\in$ ) and Romania (5.9  $\in$ )







# Who...

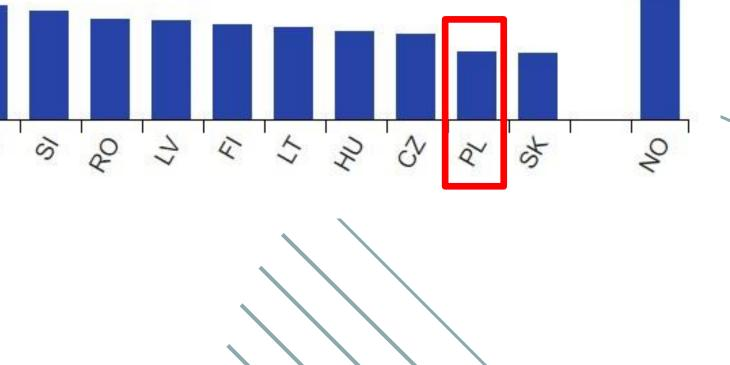


### Persons employed in total tourism industries 2021 (%)

Source: https://businessinsider.com.pl/







**According to Human Capital in Tourism** report (2022):

Iack of employees (high expectations; dismissals, changing preferences, low *interest among youth*;

Iowering employer's expectations (experience, trainings)...;







- ✓ 26% of companies were employing foreigners (93% were Ukrainians);
- ✓ 15% of companies employed Ukrainians after the outbreak of the war (20% of hoteliers, 23% of restaurateurs) and only 2% of tour operators);
- ✓ 12% of employers wanted to employ refugees from Ukraine in the near future;





- refugees from Ukraine could count on work primarily as kitchen help, maid, cook and waiter;
- among the difficulties linked with refugee employment, employers pointed out primarily the language barrier (41%) and formal obstacles (8%);





very 4th company was looking for employees in the last year preceding the survey;

- A half of the recruiting companies encountered problems in filling vacant positions (money);
- ✓ in the 3-year forecast, employment growth was expected by 16% of the companies (only 7% in one year).







# Thank you for your attention!

### piotr\_gabryjonczyk@sggw.edu.pl



Co-funded by the European Union

Funded by the European Union. Views and opinions expressed are however those of the author(s) only and do not necessarily reflect those of the European Union or the European Education and Culture Executive Agency (EACEA). Neither the European Union nor EACEA can be held responsible for them. 2023–1–SE01-KA220-VET-000159421